





Audio Visual Mounting Solutions





# Audio Visual Mounting Solutions

The SmartMountXT™ series from Peerless-AV™ offers a range of versatile and easy to install mounting solutions, packed with clever features designed to enhance and simplify any professional AV installation.

The result of listening to our customers' needs for a complete AV wall mounting solution, the SmartMountXT line gets you closer to the wall, saves installation time and adds value to the end-user experience.

This stunning line of mounts plus accessories delivers first-class features such as One-Touch<sup>TM</sup> tilt, post-installation adjustments, enhanced security options, as well as compatibility with a complete line of accessories that make setting up the perfect AV system an effortless task.





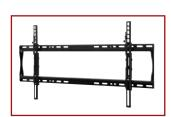






Your ticket to exclusive First Class Service! The Peerless-AV Integrated Partner Program rewards reseller sales representatives with great benefits and elite privileges that recognize your value to our organization. Partners are first to receive new product announcements, access to exclusive product lines, priority contact with industry-leading customer service, technical support and engineering services, all delivered in a password-protected website. The features and benefits of the program ensure you are well informed, better educated, and totally dialed-in to Peerless-AV. Contact your Peerless-AV representative for more information on joining the Program.

## Key Features and Benefits



Open wall plate design

SmartMountXT's thin, open wall plate design gives greater flexibility for cable and power cord management options behind the display



Reduced profile

The depth of the SmartMountXT range has been reduced by 35% bringing the display closer to the wall for an almost invisible installation



Security versions

Where an installation requires added security and theft deterrence, locking versions supplied with keyed-alike padlocks are available



Post-installation height adjustment

Every model features ±0.5" of vertical micro-adjustment, enablin display height and roll to be modified by turning a single screen



One-Touch™ Tilt

STX and SAX models offer +15/-5° tadjustment, requiring no tools, friction hinge or knob. IncreLok $^{\rm IM}$  tilt lood delivers precise display alignment from multi-display installations.



Internal cable management

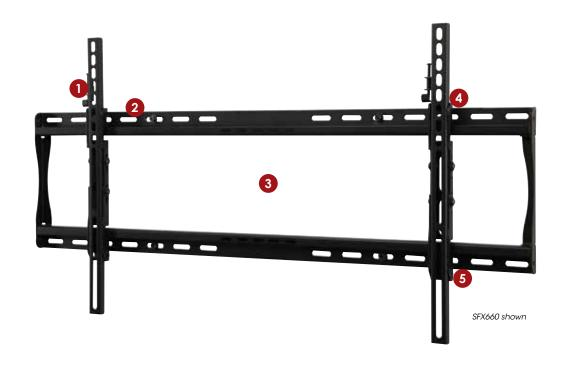
AX models route cables through the trms of the mount, preventing cords secoming tangled and maintaining t clean and tidy appearance



## Universal Flat Wall Mounts



With a slim profile, the SmartMountXT line of flat wall mounts offers the perfect solution for secure, low-profile applications. Wall placement options are endless with quick, simple horizontal and vertical adjustments. Its sleek, open wall plate architecture offers placement flexibility and cable routing options.



#### 1. POST-INSTALLATION ADJUSTMENT

±0.5" of vertical adjustment for post-installation leveling and height adjustment fine-tuning

### 2. VIEWING FLEXIBILITY

Up to 24" of horizontal adjustment for centering display on wall

#### 3. OPEN ARCHITECTURE

Open wall plate architecture for flexible cable management and wall placement

#### 4. EASY INSTALLATION


Universal display adapter brackets easily hook onto wall plate for fast installation

#### 5. SECURE INSTALLATION

Theft resistant screws on secure units







Low-profile design holds display only 1.21" (31mm) from the wall






P denotes Phillips Head Screws

Ų	
SFX650(P)	

X645(P)	SFX650(P	SFX660(P)


	Display size	32" to 46"	32" to 55"	46" to 70"
	VESA® pattern	up to 400 x 400mm	up to 600 x 400mm	up to 800 x 400mm
Į́H W	Adjustable mounting pattern (W x H)	up to 452 x 433mm (17.79" x 17.04")	up to 744 x 433mm (29.29" x 17.04")	up to 827 x 433mm (32.54" x 17.04")
 	Distance from the wall	1.21" (31mm)	1.21" (31mm)	1.21" (31mm)
	Horizontal display adjustment	up to 13" (330mm)	up to 25" (635mm)	up to 24" (610mm)
LB/KG	Max load	80lb (36kg)	120lb (54kg)	150lb (68kg)

#### UNIVERSAL FLAT WALL MOUNTS ACCESSORIES






## **Universal Tilt Wall Mounts**



The SmartMountXT series of tilt wall mounts simply delivers with easy horizontal and vertical adjustment for optimum display placement. Its sleek, open wall plate architecture offers flexibility in wall positioning with open area for outlet and cable management routing. One-Touch™ tilt technology completes the installation with the included IncreLok™ tilt locking option at set angles for the best possible view of the display.



#### 1. POST-INSTALLATION ADJUSTMENT

±0.5" of vertical adjustment for post-installation leveling and height adjustment fine-tuning

#### 2. VIEWING FLEXIBILITY

Up to 23" of horizontal adjustment for centering display on wall

#### 3. OPEN ARCHITECTURE

Open wall plate architecture for flexible cable management and wall placement

#### 4. SECURE INSTALLATION

Theft resistant screws/padlock on secure and locking units

#### 5. EASY INSTALLATION

Universal display adapter brackets easily hook onto wall plate for fast installation

#### 6. IDEAL VIEWING ANGLE

Universal tilt adapter brackets offer up to +15/-5° of One-Touch™ tilt adjustment in one easy motion



Up to 1" (25.4mm) of height adjustment



Low-profile design holds display only 1.69" (43mm) from the wall



Included padlock on locking model prevents access to security screw on vertical adaptor bracket







#### P denotes Phillips Head Screws L denotes Security Screws and Keyed Alike Padlock

SI	ΓX64	15(F	P)(I

STX650(P)(L)

STX660(P)(L)


Display size	32" to 46"	32" to 55"	46" to 70"
VESA® pattern	up to 400 x 400mm	up to 600 x 400mm	up to 800 x 400mm
Adjustable mounting pattern (W x H)	up to 431 x 433mm (16.96" x 17.04")	up to 723 x 433mm (28.46" x 17.04")	up to 805 x 433mm (31.71" x 17.04")
↔ Distance from the wall	1.69"-6.55" (43-166mm)	1.69"-6.55" (43-166mm)	1.69"-6.55" (43-166mm)
Tilt	+15°/-5° One-Touch™ tilt	+15°/-5° One-Touch™ tilt	+15°/-5° One-Touch™ tilt
<b>IncreLok™</b>	-5°, 0°, 5°, 10° and 15°	-5°, 0°, 5°, 10° and 15°	-5°, 0°, 5°, 10° and 15°
Horizontal display adjustment	up to 13" (330mm)	up to 24" (610mm)	up to 23" (584mm)
Max load	80lb (36kg)	120lb (54kg)	150lb (68kg)

#### UNIVERSAL TILT WALL MOUNTS ACCESSORIES

SMARTMO			pg 10-11
-	ACCXT402: Recessed Power Outlet with Low Voltage In-Wall Cable Routing	T	ACCXT302: Video Conferencing Accessory Shelf
ļ	ACC415: 4-pack Metal Stud Fastener Kit	700	IBA4-W: Easy Mount Recessed Low Voltage Cable Plate



# Universal Articulating Wall Arms



Brilliant in their remarkable form and function, the SmartMountXT series of articulating mounts allow for unlimited placement options, underscored by full extension and swivel. Installation fine-tuning is a breeze with advanced features for post-installation height adjustment, roll and lateral shift. Fully incorporated cable management offers a clean, well-protected and organized solution for hiding unsightly cable mess. Complete the flawless installation with an optional wall plate knockout for in-wall cable routing and power.



## 1. CLEAN AND CONCEALED INSTALLATION

Internal cable management system keeps cables concealed and organized

### 2. VIEWING FLEXIBILITY

Arm extends up to 26.54" (674mm) from the wall for SAX762PU and SAX772PU

#### 3. CLEAN APPEARANCE

Open wall plate design for installation flexibility

## 4. POST-INSTALLATION LEVELING ±5° of roll

#### 5. WALL PLATE KNOCKOUT

Increased cable and power management options with optional in-wall accessory for powering flat panel display and routing low-voltage cables through the wall

#### 6. LANDSCAPE TO PORTRAIT ROLL

Rotate 90° without removing the display











Internal cable management

Up to 1" (25.4mm) of height adjustment

Optional Accessory ACCXT400

#### SAX755PU SAX762PU SAX772PU

D	isplay size	40" to 52"	40" to 63"	50" to 71"
VES	6A® pattern	up to 600 x 400mm	up to 600 x 400mm	up to 800 x 600mm
	e mounting ern (W x H)	up to 661 x 449mm (26.03" x 17.69")	up to 661 x 449mm (26.03" x 17.69")	up to 813 x 607mm (32.03" x 23.91")
→ Distance fro	om the wall	2.54"-26.41" (65-671mm)	2.60"-26.54" (66-674mm)	2.60"-26.54" (66-674mm)
Tilt   s	swivel   roll	+15°/-5° One-Touch™ tilt   ±90°   ±5°	+15°/-5° One-Touch™ tilt   ±90°   ±5°	+15°/-5° One-Touch™ tilt   ±90°   ±5°
	Horizontal adjustment	up to 18" (461mm)	up to 18" (461mm)	up to 24" (613mm)
Landscape	to portrait	Yes	Yes	Yes
LB/KG	Max load	80lb (36kg)	110lb (50kg)	135lb (61kg)

### UNIVERSAL ARTICULATING WALL ARMS ACCESSORIES



•



## Mounting Accessories

### **SPEAKER MOUNTS**





### Left/Right Speaker Accessory

#### ACCXT100

#### 1. ADJUSTABLE DEPTH

Curved rod design allows speakers to be swiveled to the desired depth

#### EXPANDABLE

Easily adjust the width of the speaker accessory to fit most flat panel displays

#### . UNIVERSAL FIT

Accommodates most speaker models

#### 4. LOW-PROFILE

Does not add additional depth to the installation of the mount

### Soundbar Speaker Accessory

#### 1. CLEAN INSTALLATION Speaker bracket covers keep

the bracket and attachment hardware hidden

ACCXT200

#### 2. ADJUSTABLE HEIGHT

Allows speaker to be raised or lowered to the ideal placement below the display

#### 3. EXPANDABLE

Easily expand or retract the width of the universal speaker bracket to fit most soundbar speakers

#### 4. UNIVERSAL FIT

Easily attaches to most soundbar speaker models

#### 5. LOW-PROFILE

Does not add additional depth to the installation of the mount

### SHELF ACCESSORIES





### **Component Shelf Accessory**

ACC953

#### 1. CLEAN PRESENTATION

Component shelf bracket covers keep the bracket and attachment hardware hidden

### 2. ADJUSTABLE HEIGHT

Allows shelf to be raised or lowered to the ideal placement below the display

#### 3. EXPANDABLE

Easily expand or retract the width of the shelf base to customize the shelf to fit the component

#### 4. UNIVERSAL FIT

Accommodates most AV components

#### 5. LOW-PROFILE

Does not add additional depth to the installation of the mount

#### 1. CLEAN INSTALLATION

Cable management slot keeps cables and cords neat

ACCXT300 | ACCXT302

#### 2. PERFECT POSITIONING

Camera shelf can be raised or lowered above or below the display

#### 3. TEMPERATURE REGULATION

Ventilation slots in camera shelf help keep camera cool

#### 4. UNIVERSAL FIT

Easily accommodates most video conferencing cameras

#### 5. LOW-PROFILE

Does not add additional depth to the installation of the mount

### **IN-WALL**

Recessed Power Outlet Cable Routing

ACCXT400 | ACCXT402



#### 1. CLEAN INSTALLATION

Eliminates clutter and organizes low voltage cables while routing them through the wall

#### 2. CABLE MANAGEMENT

Intern cable management with three separate slots for organizing and routing low voltage cables through the wall

#### 3. POWER RECEPRACLE WITH SURGE SUPPRESSOR

15 Amp/125 Volt duplex power receptacle power source with surge suppressor protection

#### 4. LOW-PROFILE

Does not add additional depth to the installation of the mount



Shown with SAX762PU/SAX772PU wall plate





ACCXT100









ACC953



ACCXT302

ACCXT300 shown



ACCXT400



Compatibility

SAX755PU, SAX762PU and SAX772PU

SAX755PU, SAX762PU and SAX772PU

SAX755PU, SAX762PU and SAX772PU

20lb (9kg)

SAX755PU, SAX762PU and SAX772PU

SFX645(P), SFX650(P), SFX660(P), STX645(P)(L), STX650(P)(L) and STX660(P)(L)

SAX762PU and SAX772PU

SFX645(P), SFX650(P), SFX660(P), STX645(P)(L), STX650(P)(L) and STX660(P)(L)



Max load

15lb (6.8kg)

25lb (11.34kg)

10lb (4.5kg)

5lb (2.27kg)

Additional accessories



ACC415: 4-pack Metal Stud Fastener Kit



IBA4-W: Easy Mount Recessed Low Voltage Cable Plate



IBA5-W: Recessed Low Voltage Media Plate with Duplex Surge Suppressor

Visit peerless-av.com to see the complete line of AV solutions from Peerless-AV.





## **Audio Visual Mounting Solutions**





888.792.7463

WWW.TARGETD.COM

TGSALES@TARGETDIST.COM

#### **Peerless-AV**

2300 White Oak Circle Aurora, IL 60502 USA Toll Free: 800-865-2112 P: 630-375-5100 F: 800-359-6500 sales@peerless-av.com

Visit us at peerless-av.com

Follow us on



















